

ONE STATION WALL MOUNTED SERVICE SINK WITH TUBULAR SUPPORTS

KNEE OPERATED





Knee Valves Included On All "KV" Models

Item #:	Qty #:
Model #:	
Project #:	





FEATURES:

8 1/2" high backsplash.

8" sink bowl depth.

One stainless steel "Z" bracket supplied each unit.

One K-6 3 1/2" rear basket drain.

Two tubular stainless steel support brackets that allow full clearance underneath.

Knee Operated: Includes one **7-PS-32** knee valve with one **K-121** spout.

CONSTRUCTION:

All TIG welded.

Welded areas blended to match adjacent surfaces and to a satin finish

Die formed tubular wall brackets

MATERIAL:

All 14 gauge type "304" stainless steel.

1 5/8" tubular "304" stainless steel wall brackets.

Stainless steel gussets.

MECHANICAL:

Single faucet hole punched.

	# 01				Cu.
Model #	L	W	Spouts	Wt.	Ft.
FS-WM-3119KV	31"	23"	1	82 lbs.	13



MULTI-STATION ACCESSORIES & REPLACEMENT PARTS Model Description QTY: **7-PS-32** Knee Valve Assembly K-121 **K-6** 3 1/2" Drain (1 1/2" I.P.S.) **F** K-06 Splash Mount Faucet Mounting Kit **K-13** Stainless Steel Soap Dispenser (Wall Mount Only) K-410 **K-121** Single Hole, Splash Mounted 3-1/2" Gooseneck Spout **K-410** Strainer Plate for 3-1/2" Drain Special Sizing Charge (Larger Size **TA-19 K-508** Cut Down To Smaller Size) K-06 Adjustable Stainless Steel Flanged Bullet Foot **TA-19**

= Ships UPS

Standard Faucets conform to NSF 61 Standard 9 and compliance to AB 1953 Standards.

MARNING: Equipment that include faucets on this page may contain a chemical known to the State of California to cause cancer, birth defects or other reproductive harm.



Customer Service Available To Assist You 1-800-645-3166 8:30 am - 7:00 pm E.S.T.

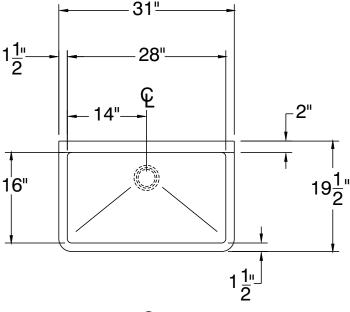
For Orders & Customer Service:

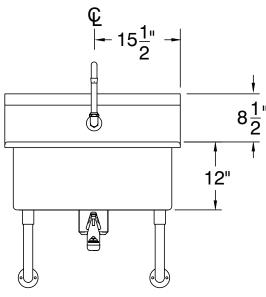
Email: customer@advancetabco.com or Fax: 631-242-6900

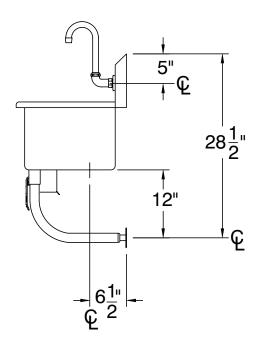
For Smart Fabrication™ Quotes:
Email: smartfab@advancetabco.com or Fax: 631-586-2933

TOL ± .500" ALL DIMENSIONS ARE TYPICAL

FS-WM-3119KV







82 Lbs.

