

### Bathtub - VAIA

Five hole tub set for deck-mounted tub installation with diverter - polished chrome Article number: 27 522 809-00



- 8-5/8" Projection
- · Hand shower set: Standard spray
- · Spout: Round aerated stream
- Hand shower set with anti-scale technology
- Integrated diverter
- Total height 13-5/8"
- Height to aerator/spout outlet 9-5/8"
- Valve hole diameter 1-1/4"
- Spout hole diameter 1-1/4"
- Hole diameter for hand shower set 1-1/4"
- Hand shower set with flange Ø 2-3/8"
- 2-1/8" diameter flange for spout
- Valve with flange Ø 2-3/8"
- Metal shower hose 68-7/8" with anti-twist device
- Water flow rate limited to max. 5.7 gpm
- Handshower flow rate max. 1.8 gpm
- Fittings group in compliance with DIN 4109: 1
- Internal backflow preventer.

  NOTE: Local building codes may require the use of an anti-scald device. Please refer to remote pressure balance valve (35 910 970 90)



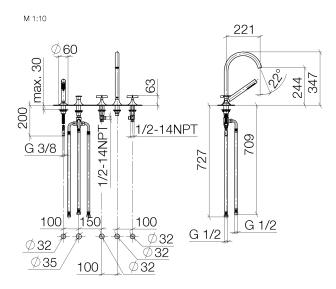
polished chrome



#### Bathtub - VAIA

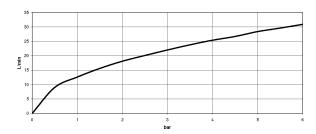
Five hole tub set for deck-mounted tub installation with diverter - polished chrome Article number: 27 522 809-00

# Dimensional drawing



All dimensions in mm / inch = mm x 0,0394

#### Flow rate chart





#### Bathtub - VAIA

Five hole tub set for deck-mounted tub installation with diverter - polished chrome Article number: 27 522 809-00

#### Other surface finishes



platinum matte 27 522 809-06



platinum 27 522 809-08



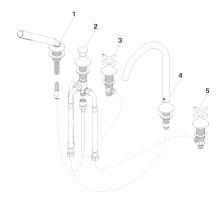
Brushed Durabrass 27 522 809-28



Dark Platinum matte 27 522 809-99

More custom finish options are available via special production (xTra Service). Please see our finish matrix for availability and pricing or contact a Dornbracht representative.

## Spare parts list



| Number | Item Number   | Designation  | Number of units |
|--------|---------------|--|-----------------|
| 1      | 27 702 809-00 | Hand shower set for deck-mounted tub installation - polished chrome                  | 1               |
| 2      | 29 140 809-00 | Two-way diverter for deck-mounted tub installation - polished chrome                 | 1               |
| 3      | 20 000 808-00 | Deck valve clockwise-<br>closing hot - polished<br>chrome                            | 1               |
| 4      | 12 502 970 90 | Flexible supply line 1/2" x 1/2" x 15-3/4" -   | 2               |
| 5      | 13 612 809-00 | Tub spout without<br>diverter for deck-<br>mounted installation -<br>polished chrome | 1               |
| 6      | 20 000 809-00 | Deck valve clockwise-<br>closing cold - polished<br>chrome                           | 1               |