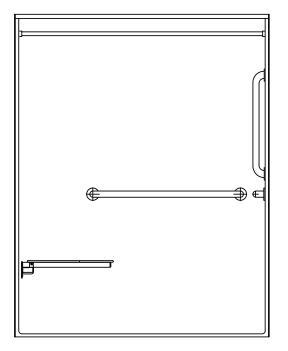
G 6233 IBS-F – CODE COMPLIANT ROLL-IN SHOWER

Interior: 60 x 31 x 77 ³/₄ Exterior: 62 x 32 ³/₄ x 78 ¹/₂



COLOR & TRIM OPTIONS

Century Stone Solid	Century Stone Natural	
White	Almond	
Bone	Ashley	
Biscuit	Beach	
	Сосо	
	Cotton Seed	
	Dune	
	Mink	
	Quail	
	Rabbit	
	Starlight	
	Violet	

FEATURES

- Pre-leveled EasyBase™
- AcrylX[™] applied acrylic surface
- ³/₄ change of level threshold
- Barrier free when properly installed
- Smooth wall
- Center drain
- Handed by seat
- Lifetime limited warranty (30 year commercial)

OPTIONS

- Grab bars
- Fold-up seat
- Hand-held shower assembly with slide bar
- Pressure balancing mixing valve
- Curtain rod and/or shower curtain

CODE COMPLIANCE

- ADA
- ICC/ANSIA117.1
- IAPMO Z124-2017
- HUD UM73a
- CAN/CSA-B651-04
- CSA-B45-11
 - **Code compliant when fully equipped and installed according to guidelines.



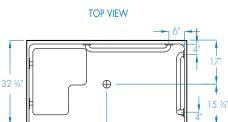


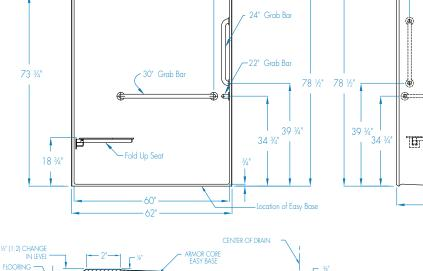
G 6233 IBS-F

Interior: $60 \times 31 \times 77 \frac{3}{4}$ Exterior: 62 x 32 ³/₄ x 78 ¹/₂

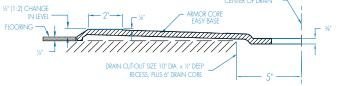


ADA/ANSI compliant when fully equipped and installed according to guidelines.





6"



FRONT VIEW

FEATURES Dimensional Tolerance ± 36". Dimensions needed for site preparation should be measured from the unit. Manufacturer assumes no responsibility for preparatory work.

Туре

Type and Model #	Material	Wall Finish	Pieces	Drain	Dam/Skirt Height	Net Wt. Ibs	Pkg.Wt. Ibs
Shower #G 6233 IBS-F	AcrylX™	Smooth wall	I	Center	34" COL threshold	225	N/A

DIMENSIONS

Specifications	inches
Width: Overall / Net	62 / 60
Depth: Overall / Net	32 3 4 / 31
Height: Overall / Net	78 ½ / 77 ¾
Enclosure Opening:	60
Skirt Height:	34 COL
Drain Rough-In (from Back Wall)	17 1/8
Drain Rough-In (from Side Wall)	31 1/4

FRAMING DIMENSIONS inches

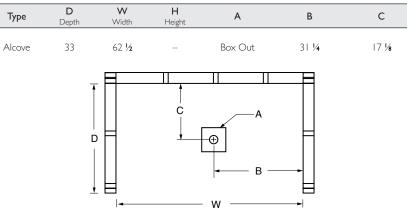
SIDE VIEW

- 32 ¾" -

_______⊂

н

-31"





Curtain Rod w/ Receiver Cups