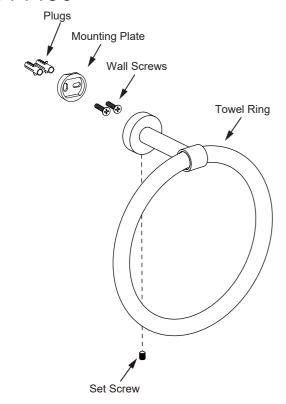
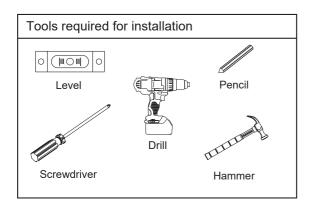
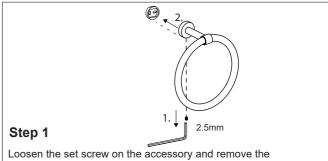
OSLO COLLECTION

TISSUE HOLDER

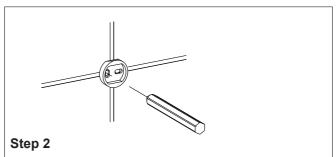
144460



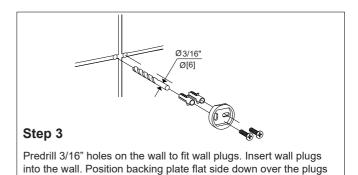




backing plate. Position the accessory against the wall and mark outline with pencil.



Position the backing plate flat side down on the wall and mark holes with pencil.



and install screws.

