

Bryant® Round

Drop-in Bathroom Sink K-2714-1

Features

- Single faucet hole.
- Round basin.
- Overflow drain.

Material

Vitreous china.

Installation

Drop-in

Recommended Products/Accessories

K-7107 Decorative Drain K-7108 Decorative Drain K-7129 Drain K-9018 P-Trap



ADA CSA B651

Codes/Standards
ASME A112.19.2/CSA B45.1
ADA
ICC/ANSI A117.1
CSA B651

KOHLER® One-Year Limited Warranty

See website for detailed warranty information.

Available Colors/Finishes

Color tiles intended for reference only.

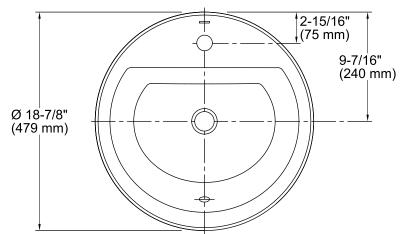
| Color | Code | Description |
|-------|------|---------------|
| | 0 | White |
| | 96 | Biscuit |
| | 47 | Almond |
| | NY | Dune |
| | 95 | Ice™ Grey |
| | G9 | Sandbar |
| | 33 | Mexican Sand™ |
| | K4 | Cashmere |
| | 58 | Thunder™ Grey |
| | 7 | Black Black™ |

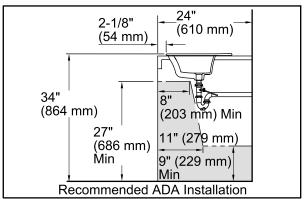


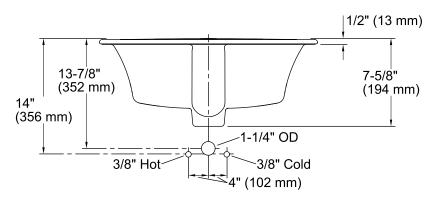


Bryant® Round

Drop-in Bathroom Sink K-2714-1







Technical Information

All product dimensions are nominal.

Bowl configuration: Single Installation: Drop-in

Bowl area (Only): Length: 12-1/2" (318 mm)

Width: 16-5/16" (414 mm)

Water depth: 4" (102 mm)

Faucet hole(s): 1-3/8" (35 mm)
Drain hole: 1-3/4" (44 mm)

Template: 1155260-7, required, included

Notes

Install this product according to the installation instructions.

Spout must be 5" (12.7 cm) long (min) for adequate clearance into the lavatory when installed with the centerline as shown.

NOTICE: Countertop manufacturer or cutter must use the cut-out template provided with the product, or a current one provided by Kohler Co. (call 1-800-4-KOHLER). Kohler Co. is not responsible for cutout errors when the incorrect cut-out template is used.

ADA, CSA B651 compliant when installed to the specific requirements of these regulations.

