

There is more than 1 version of this model. Page down to identify the version you have.

DESCRIPTION

- · Solid brass construction
- Chrome finish
- 3/8" compression x 24" braided polymer supply lines
- Optional deck plate

OPERATION

- Lever style handle
- Pull-on/Push-off
- Temperature controlled by 110° arc of handle travel

FLOW

Aerator is limited to 1.5 gpm max (5.7 L/min)

CARTRIDGE

- Duralast® 40mm cartridge design with all brass an adjustable temperature limit stop and cartridge nut
- Nonmetallic/nonferrous and ceramic material

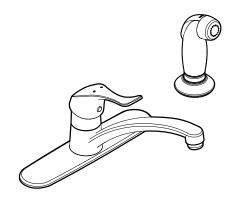
STANDARDS

- Third party certified to ASME A112.18.1/CSA B125.1, and all applicable requirements referenced therein
- Contains no more than 0.25% weighted average lead content
- Certified to ANSI/NSF 61/9
- Complies with California Proposition 65 and with the Federal Safe Drinking Water Act
- ADA for lever handle

WARRANTY

· Warranted for 5 years against materials or manufacturing defects

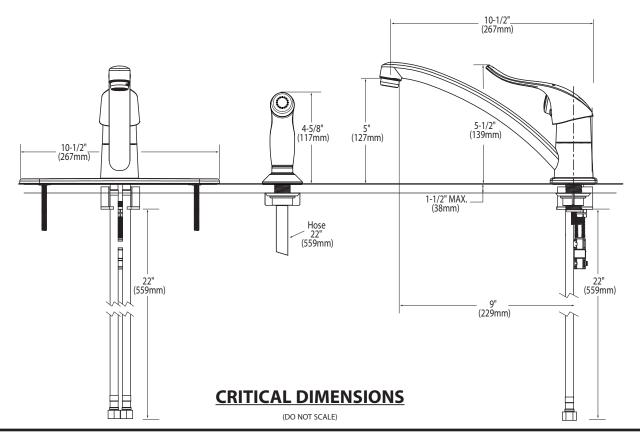
Specifications



Single-Handle Kitchen Faucet		
MODEL	SPOUT	SIDE SPRAY
8701	9"	
8711	12"	
8707	9"	Х
8717	12"	Х



NOTE: Designed to be installed through 1 hole or 3 hole(s) 1-3/8" min. dia.





Specifications

DESCRIPTION

- · Solid brass construction
- Chrome finish
- 3/8" compression x 22" stainless steel supply lines
- Optional deck plate

OPERATION

- Lever style handle
- Pull-on/Push-off
- Temperature controlled by 110° arc of handle travel

FLOW

· Aerator is limited to 2.2 gpm max (8.3 L/min)

CARTRIDGE

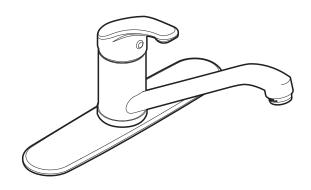
- · Ceramic 40mm cartridge design with an adjustable temperature limit stop
- Nonmetallic/nonferrous and ceramic material

STANDARDS

- Third party certified to ASME A112.18.1/CSA B125.1, and all applicable requirements referenced therein
- Contains no more than 0.25% weighted average lead content
- Certified to ANSI/NSF 61/9
- Complies with California Proposition 65 and with the Federal Safe Drinking Water Act
- ADA for lever handle

WARRANTY

· Warranted for 5 years against materials or manufacturing defects

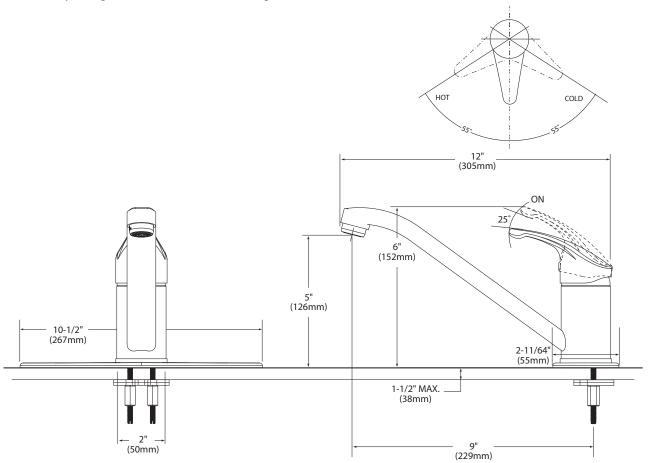


Single-Handle Kitchen Faucet

Model: 8701



NOTE: DESIGNED TO BE INSTALLED THROUGH 1 HOLE 1-3/8" MIN. DIA.



CRITICAL DIMENSIONS

(DO NOT SCALE)