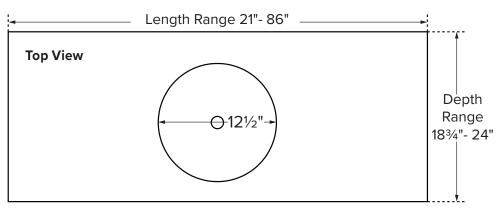


Visit https://configurator.mtibaths.com to create your custom counter-sink.

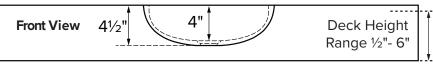
Boutique Collection Counter-Sinks

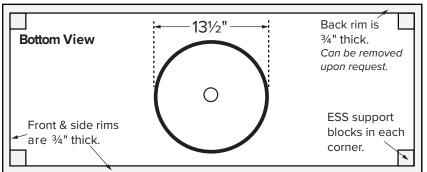
Luna 1 CS

MODEL 864 Bowl: 12.5" x 12.5" WALL MOUNT or VANITY MOUNT SculptureStone®



NOTE: Counter-sinks with a length of 36" and under have a maximum depth of 23".





ORDERING AND INSTALLATION

- Counter-sinks with a length of 36" and under have a maximum depth of 23".
- Due to the handcrafted nature of this product, please allow for a tolerance of ±1/4" for overall dimensions and ±1/2" for bowl placement.
- Corner support blocks are necessary only when deck height is over 1".
- All sides planned to install against a wall or other structure will be unfinished. Sides indicated as visible on order will be finished.
- Carefully review inside vanity specifications to ensure that there is proper clearance to accommodate the bowl, drain and optional integrated overflow, if applicable.
- Please take into consideration the thickness of material under the countertop when positioning sink bowl, using a deck-mounted faucet or adding an integrated overflow.
- Outside of overflow housing protrudes approx. 3/4" from the bowl and may impact bowl placement.

- Check for accessories before discarding packaging.
 All product measurements are ±1/2".
 Specifications and configurations are subject to change without notice.
 Measurements herein supersede all others published prior to publication date below.

MTI's Customer Service Monday-Friday 8am-6pm EST 800-783-8827 or service@mtibaths.com

See Product Manual for details.

